LOUISIANA SEES FIRE SERVICE CATALOG





2781 West McNab Rd., Pompano Beach, FL 33069 • 800-526-0026 • www.SEESinc.com

Welcome to SEES

www.SEESinc.com • 800.526.0026

"OUR MISSION IS TO BECOME THE BEST ELEVATOR PARTS COMPANY IN THE WORLD BY DEDICATING OUR RESOURCES, OUR TALENTS AND OUR ENERGIES, TO HELP IMPROVE THE ELEVATOR INDUSTRY."

CONTENTS

LOUISIANA FIRE SERVICE CATALOG

- State of Louisiana Uniform Elevator Key
- Keys and Bezels
- OEM Cylinders
- Universal Key Switches / Haughton
- Dover Key Switches
- Otis / Westinghouse Key Switches
- Innovation Key Switches
- US / Monitor Control Key Switches / GAL Key Switches
- Adams Key Switches
- Payne / KONE Key Switches
- Schindler Key Switches
- Solutions / Latching Cylinder
- Diagrams
- Special Order Form
- Uniform Key Application

SHOP ONLINE! 24 HOURS A DAY 7 DAYS A WEEK 365 DAYS A YEAR

SEESinc 🕔 SEESinc.com/blogs



GLOBAL HEADQUATERS 2781 West McNab Rd., Pompano Beach, FL 33069



COME VISIT OUR DISTRIBUTION CENTER 1150 West McNab Rd., Fort Lauderdale, FL 33309

0

WE LOOK FORWARD TO BEING OF SERVICE TO YOU AND YOUR COMPANY:

SEES IS PROUD TO PROVIDE LOUISIANA WITH OUR 1ST LOUISIANA FIRE SERVICE CATALOG.

In this edition you will find the solutions you need to comply with Louisiana Regional Emergency Elevator Access and Uniform Fire Safety Standards. Included in this catalog are the keys, mounting rings, bezels, cylinders, switches, power control and emergency power as well as the key application and a new Special Order Form to make ordering easier on those hard to find parts.



"EVERY SECOND COUNTS" WHEN RESPONDING TO FIRE AND MEDICAL EMERGENCIES.

The Louisiana Uniform Elevator Key Program was adopted by the Louisiana State Legislature to give emergency responders faster access to buildings to help save lives. The Legistlative Act is listed below:

Regular Session, 2008

HOUSE BILL NO. 1159

BY REPRESENTATIVE ST. GERMAIN

AN ACT

To enact R.S. 40:1651, relative to emergency elevator access; to provide for emergency elevator access; to require one master key; to allow for substitute emergency measures; to provide for enforcement; to provide for penalties; to grant rulemaking authority; to provide for definitions; and to provide for related matters. Be it enacted by the Legislature of Louisiana:

Section 1. R.S. 40:1651 is hereby enacted to read as follows:

§1651. Emergency elevator access; master key; substitute emergency measures; enforcement; penalty; rulemaking authority

- A. For each building in this state which is six or more stories in height, including but not limited to hotels and condominiums, which is constructed or substantially renovated after January 1, 2009, all of the keys for elevators that allow public access, including but not limited to service and freight elevators, shall be keyed so as to allow all elevators to operate in fire emergency situations with one master elevator key.
- B. Each existing building in this state which is six or more stories in height shall comply with Subsection A of this Section before January 1, 2012.
- C. In addition to elevator owners, owners' agents, elevator contractors, state 19 certified inspectors, and state agency representatives, master elevator keys shall be issued only to the fire department in whose jurisdiction the building is located and shall not be issued to any other emergency response agency. A person shall not duplicate a master elevator key for issuance to, or issue such a key to, anyone other than the authorized fire department personnel. Each master elevator key shall be marked "DO NOT DUPLICATE".



D. If it is technically, financially, or physically impossible to bring a building into compliance with this Section, the state fire marshal may allow substitute emergency

ENROLLED

ACT No. 749

measures that will provide reasonable emergency elevator access.

- E. The office of state fire marshal shall enforce this Section. Any person who fails to comply with the requirements of this Section is subject to an administrative fine of not more than one thousand dollars, in addition to any other penalty provided by law. All administrative fines shall be deposited into the Louisiana Fire Marshal Fund.
- F. Architects and builders shall make every effort to use new technology and developments in keying systems which make it possible to convert existing equipment so as to provide efficient emergency elevator access. The office of state fire marshal shall adopt rules, pursuant to the Administrative Procedure Act, to implement the provisions of this Section.
- H. For the purposes of this Section, "substantially renovated" means an existing building which has alterations or repairs costing in excess of fifty percent of the then physical value of the building. The cost of alterations or repairs shall be established by an estimate signed by a licensed architect, by a licensed general contractor, or in the absence of either such licensed person, by the state fire marshal.

Always Smooth Sailing



Public Safety Services



MEMORANDUM

Date: August 6, 2009

To: Owners and Managers of Buildings Six or More Stories in Height

From: H. "Butch" Browning, Louisiana State Fire Marshal

Re: Emergency Elevator Access Act 749 of the 2008 Louisiana Legislative Session

The Louisiana Legislature, during the Regular Session of 2008 passed Act 749, regarding emergency elevator access. The law requires, for each building in this state six or more stories in height constructed or substantially renovated after January 1, 2009, that all of the keys for elevators that allow public access be keyed so as to allow all elevators to operate in fire emergency situations with one master elevator key.

The law further requires that each existing building in this state which is six or more stories in height shall comply with Subsection A of this Section before January 1, 2012.

Act 749 stipulates that, if it is technically, financially, or physically impossible to bring a building into compliance, the state fire marshal may allow substitute emergency measures that will provide reasonable emergency elevator access. The Office of State Fire Marshal has promulgated rules for implementation of this law which identifies measures that will assure that each existing building subject to the law can be retrofitted to comply. A copy of the law and rule are included with this memo.

Owners of existing buildings subject to the law are asked to provide to the Office of State Fire Marshal by January 1, 2010, a timeline for implementation of the requirements of this law. Questions should be directed to Felicia Cooper by email: <u>felicia.cooper@dps.la.gov</u>.

We thank you for taking this step in providing a vital measure of safety for your buildings and for first responders who may need access to elevators in times of emergency.

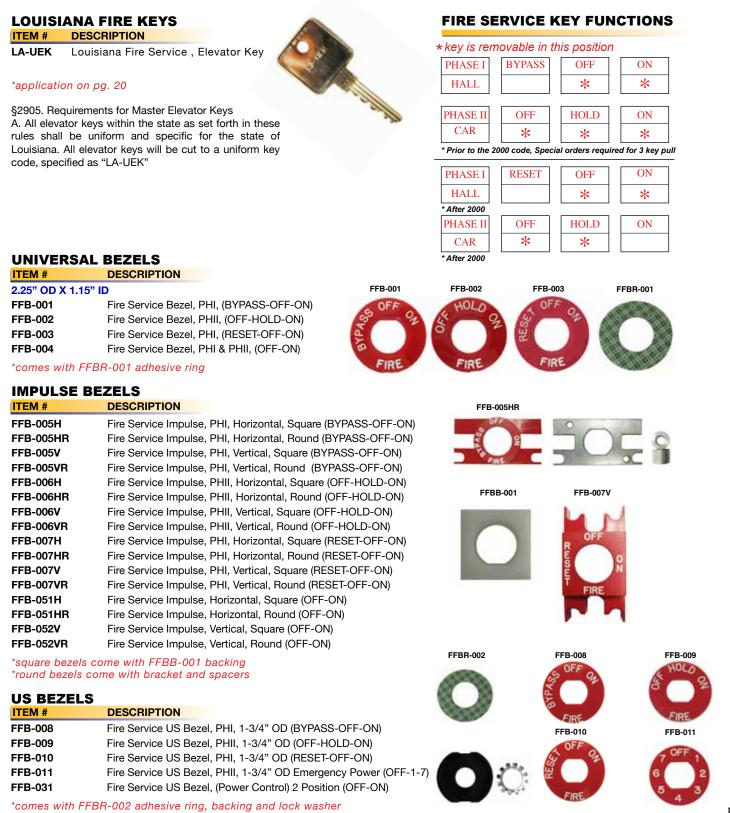
Is Yours Working"?? Smoke Detectors Save Lives!! OFFICE OF THE STATE FIRE MARSHAL 8181 INDEPENDENCE BOULEVARD, BATON ROUGE, LA 70806 (225) 925-4911 1-800-256-5452

HOW TO ACQUIRE THE STATE MANDATED LOUISIANA FIRE SERVICE KEYS:

- 1) To purchase the new Uniform Elevator Key **(Key Only)**, fill out a Louisiana State application, *located on pg. 20*
- Fax completed application and order form to SEES (Southern Elevator & Electric Supply) at 954-917-7337 or for help call 800.526.0026 and speak to a customer service representative. Monday – Friday from 8:00 a.m. to 7:00 p.m. (ET)

You do not need to fill out an application or seek approval to purchase the Key Cylinders, Bezels, or any other miscellaneous parts. The **Louisiana State Application** is required for the keys.

IF YOU NEED A SPECIAL OR CUSTOM SOLUTION PLEASE FILL OUT FORM ON pg.19 or CALL SEES FOR ASSISTANCE.



SEES LOUISIANA FIRE SERVICE CATALOG | 800.526.0026 | www.SEESinc.com

TRADITIONAL BEZELS

ITEM #	DESCRIPTION	
FFB-012	Fire Service Traditional Bezel PHI Horizontal, (BYPASS-OFF-ON)	FFB-012V
FFB-012V	Fire Service Traditional Bezel PHI Vertical, (BYPASS-OFF-ON) FFB-013	
FFB-013	Fire Service Traditional Bezel PHII Horizontal, (OFF-HOLD-ON)	
FFB-013V	Fire Service Traditional Bezel PHII Vertical, (OFF-HOLD-ON)	at OFF
FFB-014	Fire Service Traditional Bezel PHI Horizontal, (RESET-OFF-ON)	S. N
FFB-014V	Fire Service Traditional Bezel PHI Vertical, (RESET-OFF-ON)	-
FFB-012S	Fire Service Traditional Bezel Horizontal, (OFF-ON)	FIRE
FFB-012VS	Fire Service Traditional Bezel Vertical, (OFF-ON)	
*comes with universal mounting bracket		

FFB-015

AURORA BEZELS

ITEM #	DESCRIPTION
FFB-015	Fire Service Aurora Bezel PHI, (BYPASS-OFF-ON)
FFB-016	Fire Service Aurora Bezel PHII, (OFF-HOLD-ON)
FFB-017	Fire Service Aurora Bezel PHI, (RESET-OFF-ON)
FFB-053	Fire Service Aurora Bezel, (OFF-ON)

*comes with backing and lock washer

MONITOR CONTROL BEZELS

ITEM #	DESCRIPTION
FFB-018	Fire Service Monitor Control Bezel Round PHI, (BYPASS-OFF-ON)
FFB-019	Fire Service Monitor Control Bezel Round PHII, (OFF-HOLD-ON)
FFB-020	Fire Service Monitor Control Bezel Round PHI, (RESET-OFF-ON)
FFB-054	Fire Service Monitor Control Bezel Round, (OFF-ON)



FFB-016

GAL BEZELS

ITEM #	DESCRIPTION
FFB-025	Fire Service GAL Bezel, Round PHI, Horizontal, (BYPASS-OFF-ON)
FFB-025V	Fire Service GAL Bezel, Round PHI, Vertical, (BYPASS-OFF-ON)
FFB-026	Fire Service GAL Bezel, Round PHII, Horizontal, (OFF-HOLD-ON)
FFB-026V	Fire Service GAL Bezel, Round PHII, Vertical, (OFF-HOLD-ON)
FFB-027	Fire Service GAL Bezel, Round PHI, Horizontal, (RESET-OFF-ON)
FFB-027V	Fire Service GAL Bezel, Round PHI, Vertical, (RESET-OFF-ON)
FFB-049	Fire Service GAL Bezel, Round, Horizontal, (OFF-ON)
FFB-049V	Fire Service GAL Bezel, Round, Vertical, (OFF-ON)

FFB-025V

FFB-021

FFB-024



FFB-023

FFB-068

FFB-022

BACKING

*comes with mounting bracket

INNOVATION BEZELS

ITEM #	DESCRIPTION
FFB-021	Fire Service Innovation Bezel Round PHI, (RESET-OFF-ON)
FFB-021A	Fire Service Innovation Bezel Round PHI, (BYPASS-OFF-ON)
FFB-022	Fire Service Innovation Bezel Round PHII, (OFF-HOLD-ON)
FFB-023	Fire Service Innovation Bezel Square PHI, (RESET-OFF-ON)
FFB-023A	Fire Service Innovation Bezel Square PHI, (BYPASS-OFF-ON)
FFB-024	Fire Service Innovation Bezel Square PHII, (OFF-HOLD-ON)
FFB-042	Fire Service Innovation Bezel Round, 2 Position, (OFF-ON)
FFB-042A	Fire Service Innovation Bezel Square, 2 Position, (OFF-ON)
FFB-067	Fire Service Innovation Bezel retrofit kit, (Byp-Off-On)
FFB-068	Fire Service Innovation Bezel retrofit kit, (Off-Hold-On)
FFB-069	Fire Service Innovation Bezel retrofit kit, (Reset-Off-On)
FFB-070	Fire Service Innovation Bezel retrofit kit, (Off-On)

*retro fit kit re-uses existing parts and works with LA-KS keyswitch.

ADAMS BEZELS

	DESCRIPTION
FFB-032	Fire Service Adams Bezel, Round PHI, (BYPASS-OFF-ON)
FFB-033	Fire Service Adams Bezel, Round PHII, (OFF-HOLD-ON)
FFB-034	Fire Service Adams Bezel, Round PHI, (RESET-OFF-ON)
FFB-056	Fire Service Adams Bezel, Round, (OFF-ON)
FFB-062	Fire Service Adams Bezel, Square PHI, (BYPASS-OFF-ON)
FFB-063	Fire Service Adams Bezel, Square PHII, (OFF-HOLD-ON)
FFB-064	Fire Service Adams Bezel, Square PHI, (RESET-OFF-ON)
FFB-065	Fire Service Adams Bezel, Square, (OFF-ON)

UNIVERSAL BEZELS

ITEM #	DESCRIPTION
1-3/8" OD	
FFB-035	Fire Service Universal Bezel, (OFF-ON)
FFB-036	Fire Service Universal Bezel, PHI, (BYPASS-OFF-ON
FFB-037	Fire Service Universal Bezel, PHII ,(OFF-HOLD-ON)
FFB-038	Fire Service Universal Bezel, PHI, (RESET-OFF-ON)

*comes with backing and lock washer

WESTINGHOUSE BEZELS

FFB-028	Fire Service Westinghouse Bezel, PHI, (BYPASS-OFF-ON)
FFB-029	Fire Service Westinghouse Bezel, PHII, (OFF-HOLD-ON)
FFB-030	Fire Service Westinghouse Bezel, PHI, (RESET-OFF-ON)
FFB-055	Fire Service Westinghouse Bezel, (OFF-ON)

PAYNE BEZELS

ITEM #	DESCRIPTION
FFB-039	Fire Service Payne Bezel, PHI, (BYPASS-OFF-ON)
FFB-040	Fire Service Payne Bezel, PHII, (OFF-HOLD-ON)
FFB-041	Fire Service Payne Bezel, PHI, (RESET-OFF-ON)
FFB-066	Fire Service Payne Bezel, (OFF-ON)

SCHINDLER CT BEZELS

ITEM #	DESCRIPTION
FFB-043	Fire Service Schindler CT Bezel, PHI, (BYPASS-OFF-ON)
FFB-044	Fire Service Schindler CT Bezel, PHII, (OFF-HOLD-ON)
FFB-045	Fire Service Schindler CT Bezel, PHI, (RESET-OFF-ON)
FFB-057	Fire Service Schindler CT Bezel, (OFF-ON)

*comes with faceplate and bezel

SCHINDLER MTA BEZELS

ITEM #	DESCRIPTION
FFB-058	Fire Service Schindler MTA Bezel, PHI, (BYPASS-OFF-ON)
FFB-059	Fire Service Schindler MTA Bezel, PHII, (OFF-HOLD-ON)
	Fire Consider Cohing MTA Desch DUIL (DECET OFF ON)

- FFB-060Fire Service Schindler MTA Bezel, PHI, (RESET-OFF-ON)FFB-061Fire Service Schindler MTA Bezel, (OFF-ON)
-

*comes with faceplate, bezel and bracket

KONE LEGEND BEZELS

ITEM # DESCRIPTION

FFB-046	Fire Service Kone Legend Bezel, PHI, (BYPASS-OFF-ON)
FFB-047	Fire Service Kone Legend Bezel, PHII, (OFF-HOLD-ON)
FFB-048	Fire Service Kone Legend Bezel, PHI, (RESET-OFF-ON)
FFB-061	Fire Service Kone Legend Bezel, (OFF-ON)

*comes with bracket and hardware

MOUNTING RINGS

ITEM #	DESCRIPTION
FFBB-001	Backing "D" Shape for Impulse series
FFBR-001	Adhesive Mounting Ring 2.25" OD x 1.125" ID
FFBR-002	Adhesive Mounting Ring 1.175"OD x .9375" ID



FFB-033

FFB-032





FFB-034





FFB-039





FFB-044

ON FIRE SERVICE HOLD OFF



PIRE BERV.

FFB-046





FFBR-001

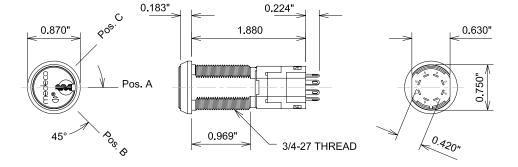
OEM CYLINDER 3/4"

	DESCRIPTION
LA-KS1	LA Fire Service OEM Cylinder 3/4", PH 1, 3 Position
LA-KS2	LA Fire Service OEM Cylinder 3/4", PH 2, 3 Position

LA-KS3 LA Fire Service OEM Cylinder 3/4", 3 Position, 3 Key pull LA-KS4

LA Fire Service OEM Cylinder 3/4", 2 Position, 2 Key pull



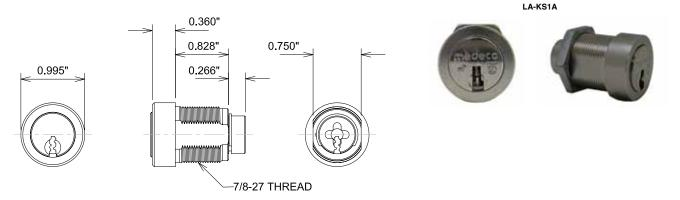


*all cylinders come pre-wired, see wiring diagram on pg.16

OEM CYLINDER 7/8"

DESCRIPTION ITEM

LA-KS1A LA-KS2A LA Fire Service OEM Cylinder 7/8", PH 1, 3 Position, 2 Key pull LA Fire Service OEM Cylinder 7/8", PH 2, 3 Position, 2 Key pull



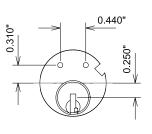
OEM KEY CYLINDER SERIES

DESCRIPTION

	_
LA-CY-001	
LA-CY-002	

ITEM #

OEM Key Cylinder, Chrome Face with Bracket, PH 1, 3 Position, 2 Key pull OEM Key Cylinder, Chrome Face with Bracket, PH 2, 3 Position, 2 Key pull



0.285" 0.812' 0.307"

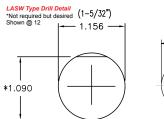
1.150-32 THREAD 0.440" 0.310"

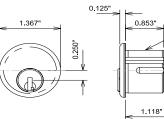


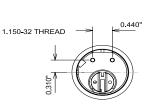
UNIVERSAL 3/4" KEY SWITCH SERIES

ITEM #	DESCRIPTION		LA-UN-003	
	<u>PHASE I</u>			12
LA-UN-001	LA Fire Service , Universal PH 1, 3 Position, Re	emovable 2, (Bypass-Off-On)	OFF	5
LA-UN-001R	LA Fire Service , Universal PH 1, 3 Position, Re	emovable 2, (Reset-Off-On)	Z	
	PHASE II	mouchie 2 (Off Lield On)		
LA-UN-002	LA Fire Service, Universal PH 2, 3 Position, Re	emovable 2, (OII-Hold-OII)	FIRE	
	<u>2 POSITION</u>			
LA-UN-003	LA Fire Service , Universal 2 Position, Remova	ble 2, (Off-On)	ø1.375	120
LA-UN-SPECIAL	LA Fire Service Universal, 3/4", specify markin position, SEE ORDER FORM pg. 19	gs, key pull and key ø.750		
	KEY SWITCH			.885
ITEM #	DESCRIPTION			
	PHASE I			188
	Universal Key Cylinder with Detal DU 1 2 Deel	itian 2 Kay null (Punasa Off On)		

LA-SW-001	Universal Key Cylinder with Bezel PH 1, 3 Position, 2 Key pull, (Bypass-Off-On)	
LA-SW-001R	Universal Key Cylinder with Bezel PH 1, 3 Position, 2 Key pull, (Reset-Off-On)		
LA-SW-002	PHASE II Universal Key Cylinder with Bezel PH 2, 3 Position, 2 Key pull, (Off-Hold-On)	LA-SW-001	LA-SW-002
LA-SW-003	<u>2 POSITION</u> Universal Key Cylinder with Bezel 2 Position, 2 Key pull, (Off-On)	8	4 HOLD Q
LA-SW-SPECIAL	LA Fire Service Universal, specify markings, key pull and key position, SEE ORDER FORM pg. 19	GGG L	° () Z

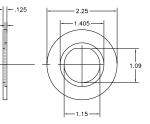






.063

-



FIRE

HAUGHTON KEY SWITCH SERIES

ITEM #	DESCRIPTION
	<u>PHASE I</u>
LA-HT-001H	LA Fire Service, Haughton, Horizontal, PH 1, 3 Position, Removable 2 (Bypass-Off-On)
LA-HT-001V	LA Fire Service, Haughton, Vertical, PH 1, 3 Position, Removable 2, (Bypass-Off-On)
	PHASE II
LA-HT-002H	LA Fire Service, Haughton, Horizontal, PH 2, 3 Position, Removable 2, (Off-Hold-On)
LA-HT-002V	LA Fire Service, Haughton, Vertical, PH 2, 3 Position, Removable 2, (Off-Hold-On)
	2 POSITION
LA-HT-003H	LA Fire Service, Haughton, Horizontal, 2 Position, Removable 2, (Off-On
LA-HT-003V	LA Fire Service, Haughton, Vertical, 2 Position, Removable 2, (Off-On)
LA-HT-SPECIAL	LA Fire Service Haughton, specify markings, key pull and key position, SEE ORDER FORM pg. 19







DOVER TRADITIONAL KEY SWITCH SERIES

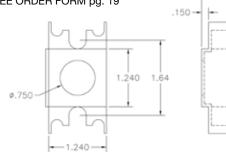
ITEM #	DESCRIPTION
	<u>PHASE I</u>
LA-TR-001H	LA Fire Service, Traditional, Horizontal, PH 1, 3 Position Removable 2, (Bypass-Off-On)
LA-TR-001V	LA Fire Service, Traditional, Vertical, PH 1, 3 Position, Removable 2, (Bypass-Off-On)
LA-TR-001HR	LA Fire Service, Traditional, Horizontal, PH 1, 3 Position Removable 2, Reset-Off-On)
LA-TR-001VR	LA Fire Service, Traditional, Vertical, PH 1, 3 Position, Removable 2, (Reset-Off-On)
	PHASE II
LA-TR-002H	LA Fire Service, Traditional, Horizontal, PH 2, 3 Position Removable 2, (Off-Hold-On)
LA-TR-002V	LA Fire Service, Traditional, Vertical, PH 2, 3 Position, Removable 2, (Off-Hold-On)
	2 POSITION
LA-TR-003H	LA Fire Service, Traditional, Horizontal, 2 Position, Removable 2, (Off-On)
LA-TR-003V	LA Fire Service, Traditional, Vertical, 2 Position, Removable 2, (Off-On)
LA-TR-SPECIAL	LA Fire Service Dover Traditional, specify markings, key pull and key position, SEE ORDER FORM pg.19

DOVER IMPULSE SQUARE KEY SWITCH SERIES

DESCRIPTION **ITEM #** PHASE I LA-IMS-001H LA Fire Service, Impulse Square, Horizontal, PH 1, 3 Position, Removable 2, (Bypass-Off-On) LA-IMS-001V LA Fire Service, Impulse Square, Vertical, PH 1, 3 Position, Removable 2, (Bypass-Off-On) LA-IMS-001HR LA Fire Service, Impulse Square, Horizontal, PH 1, 3 Position, Removable 2, (Reset-Off-On) LA Fire Service, Impulse Square, Vertical, PH 1, 3 Position, LA-IMS-001VR Removable 2, (Reset-Off-On) PHASE II LA-IMS-002H LA Fire Service, Impulse Square, Horizontal, PH 2, 3 Position, Removable 2, (Off-Hold-On) LA-IMS-002V LA Fire Service, Impulse Square, Vertical, PH 2, 3 Position, Removable 2, (Off-Hold-On) **2 POSITION** LA Fire Service, Impulse Square, Horizontal, 2 Position, LA-IMS-003H Removable 2, (Off-On) LA Fire Service, Impulse Square, Vertical, 2 Position, LA-IMS-003V Removable 2, (Off-On)

LA-IMS-SPECIAL LA Fire Service Dover Impulse Square, specify markings, key pull and key position, SEE ORDER FORM pg. 19

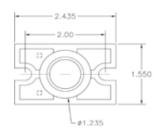




.575

LA-TR-001H







LA-TR-003H



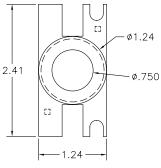
LA-IMS-001H



DOVER IMPULSE ROUND KEY SWITCH SERIES

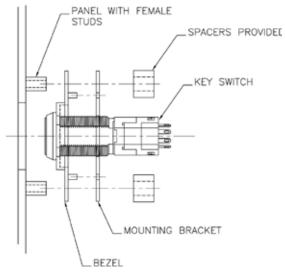
ITEM #	DESCRIPTION
LA-IMR-001H	PHASE I LA Fire Service, Impulse Round, Horizontal, PH 1, 3 Position, Removable 2, (Bypass-Off-On)
LA-IMR-001V	LA Fire Service, Impulse Round, Vertical, PH 1, 3 Position, Removable 2, (Bypass-Off-On)
LA-IMR-001HR	LA Fire Service, Impulse Round, Horizontal, PH 1, 3 Position, Removable 2, (Reset-Off-On)
LA-IMR-001VR	LA Fire Service, Impulse Round, Vertical, PH 1, 3 Position, Removable 2, (Reset-Off-On)
LA-IMR-002H	PHASE II LA Fire Service, Impulse Round, Horizontal, PH 2, 3 Position, Removable 2, (Off-Hold-On)
LA-IMR-002V	LA Fire Service, Impulse Round, Vertical, PH 2, 3 Position, Removable 2, (Off-Hold-On)
LA-IMR-003H	<u>2 POSITION</u> LA Fire Service, Impulse Round, Horizontal, 2 Position, Removable 2, (Off-On)
LA-IMR-003V	LA Fire Service, Impulse Round, Vertical, 2 Position, Removable 2, (Off-On)
LA-IMR-SPECIAL	LA Fire Service Dover Impulse Round, specify markings, key pull and key position, SEE ORDER FORM pg. 19







FOR FEMALE STUDS USE SPACERS PROVIDED



Ø1.158

DOVER AURORA KEY SWITCH SERIES

ITEM #	DESCRIPTION
LA-AU-001	PHASE I LA Fire Service, Aurora PH 1, 3 Position, Removable 2, (Bypass-Off-On)
LA-AU-001R	LA Fire Service, Aurora PH 1, 3 Position, Removable 2, (Reset-Off-On)
LA-AU-002	PHASE II LA Fire Service, Aurora PH 2, 3 Position, Removable 2, (Off-Hold-On)
LA-AU-003	<u>2 POSITION</u> LA Fire Service, Aurora 2 Position, Removable 2, (Off-On)
LA-AU-SPECIAL	LA Fire Service Dover Aurora, specify markings, key pull and key position, SEE ORDER FORM pg.19

OTIS KEY SWITCH SERIES

UIIS NET SI	WIICH JERIEJ
ITEM #	DESCRIPTION
LA-OB-001	PHASE I LA Fire Service , Otis M1 PH 1, 3 Posi Removable 2, (Bypass-Off-On)
LA-OB-001R	LA Fire Service , Otis M1 PH 1, 3 Posi Removable 2, (Reset-Off-On)
LA-OB-002	PHASE I LA Fire Service , Otis M1 PH 2, 3 Posi Removable 2, (Off-Hold-On)
LA-OB-003	2 POSITION LA Fire Service , Otis M1, 2 Position, Removable 2, (Off-On)
LA-OB-SPECIAL	LA Fire Service Otis, specify markings and key position, SEE ORDER FORM

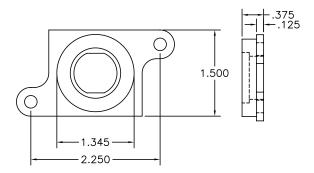


WESTINGHOUSE KEY SWITCH SERIES

ITEM #	DESCRIPTION
	<u>PHASE I</u>
LA-WB-001	LA Fire Service, Westinghouse PH 1, 3 Position, Removable 2, (Bypass-Off-On)
LA-WB-001R	LA Fire Service, Westinghouse PH 1, 3 Position, Removable 2, (Reset-Off-On)
	PHASE II
LA-WB-002	LA Fire Service, Westinghouse PH 2, 3 Position, Removable 2, (Off-Hold-On)
	<u>2 POSITION</u>
LA-WB-003	LA Fire Service, Westinghouse, 2 Position, Removable 2, (Off-On)
LA-WB-SPECIAL	LA Fire Service Westinghouse, specify markings, key

pull and key position, SEE ORDER FORM pg. 19







The **SEES LOUISIANA FIRE SERVICE SPECIAL ORDER FORM** is only used when ordering items not listed in this catalog.

*Please see pg.19 for more information or contact a SEES Customer Serivce Representative 800.526.0026.

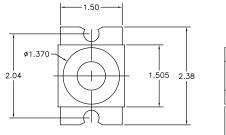
INNOVATION ROUND KEY SWITCH SERIES

ITEM # DESCRIPTION

* Each key switch can mount horizontal or vertical (both brackets provided)		
	<u>PHASE I</u>	
LA-INR-001	LA Fire Service , Innovation Round PH 1, 3 Position, Removable 2, (Bypass-Off-On)	
LA-INR-001R	LA Fire Service , Innovation Round PH 1, 3 Position,	
	Removable 2, (Reset-Off-On)	
LA-INR-002	<u>PHASE I</u> LA Fire Service , Innovation Round PH 2, 3 Position, Removable 2, (Off-Hold-On)	
LA-INR-003	2 POSITION LA Fire Service , Innovation Round, 2 Position, Removable 2, (Off-On)	
LA-INR-SPECIAL	LA Fire Service Innovation Round, specify markings, key pull and key position, SEE ORDER FORM pg.19	
*Innovation key sv	witches will fit most EPCO applications	

LA-INR-002

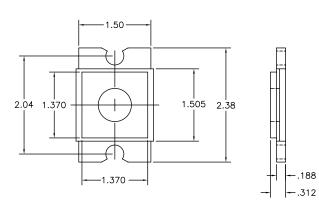






INNOVATION SQUARE KEY SWITCH SERIES

ITEM #	DESCRIPTION	
* Each key switch	* Each key switch can mount horizontal or vertical (both brackets provided)	
LA-INS-001	PHASE I LA Fire Service , Innovation Square PH 1, 3 Position, Removable 2, (Bypass-Off-On)	
LA-INS-001R	LA Fire Service , Innovation Square PH 1, 3 Position,	
	Removable 2, (Reset-Off-On)	
LA-INS-002	PHASE II LA Fire Service , Innovation Square PH 2, 3 Position, Removable 2, (Off-Hold-On)	
LA-INS-003	2 POSITION LA Fire Service, Innovation Square, 2 Position, Removable 2, (Off-On)	
LA-INS-SPECIAL	LA Fire Service Innovation Square, specify markings, key pull and key position, SEE ORDER FORM pg.19	







US KEY SWITCH SERIES ITEM # DESCRIPTION

*Use LA-US-003 for 2 Position, 2 Key Pull

PHASEI

	PHASEI
LA-US-001	LA Fire Service, US PH 1, 3 Position, Removable 2, (Bypass-Off-On)
LA-US-001R	LA Fire Service, US PH 1, 3 Position, Removable 2, (Reset-Off-On)
LA-US-002	PHASE II LA Fire Service, US PH 2, 3 Position, Removble 2, (Off-Hold-On)
LA-US-003	2 POSITION LA Fire Service, US, 2 Position, Removable 2, (Off-On)
LA-US-SPECIAL	LA Fire Service US, specify markings, key pull and key

position, SEE ORDER FORM pg. 19

MONITOR CONTROL KEY SWITCH SERIES

ITEM # DESCRIPTION PHASE I LA-MC-001 LA Fire Service, Monitor Control PH 1, 3 Position, 2 Key pull, (Bypass-Off-On) LA-MC-001R LA Fire Service, Monitor Control PH 1, 3 Position, 2 Key pull, (Reset-Off-On) PHASE II LA-MC-002 LA Fire Service, Monitor Control PH 2, 3 Position, 2 Key pull, (Off-Hold-On) **2 POSITION** LA-MC-003 LA Fire Service, Monitor Control, 2 Position, 2 Key pull, (Off-On)

LA-MC-SPECIAL LA Fire Service Monitor Control, specify markings, key pull and key position, SEE ORDER FORM pg. 19

GAL KEY SWITCH SERIES

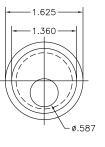
ITEM # DESCRIPTION	# C	ESCRIPTION

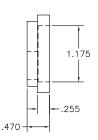
DESCRIPTION
PHASE I LA Fire Service, GAL, Round, Horizontal PH 1, 3 Position, Removable 2, (Bypass-Off-On)
LA Fire Service, GAL, Round, Vertical PH 1, 3 Position, Removable 2, (Bypass-Off-On)
LA Fire Service, GAL, Round, Horizontal PH 1, 3 Position, Removable 2, (Reset-Off-On)
LA Fire Service, GAL, Round, Vertical PH 1, 3 Position, Removable 2, (Reset-Off-On)
<u>PHASE II</u>
LA Fire Service, GAL, Round, Horizontal PH 2, 3 Position, Removable 2, (Off-Hold-On)
LA Fire Service, GAL, Round, Vertical PH 2, 3 Position, Removable 2, (Off-Hold-On)
2 DOSITION
<u>2 POSITION</u> LA Fire Service, GAL, Round, Horizontal, 2 Position, Removable 2, (Off-On)
LA Fire Service, GAL, Round, Vertical, 2 Position, Removable 2, (Off-On)
LA Fire Service GAL, specify markings, key pull and key position, SEE ORDER FORM pg. 19









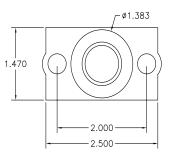



LA-GK-001V

LA-GK-001H





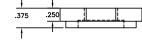


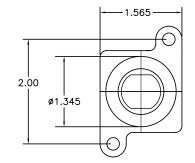


ADAMS SURVIVOR ROUND KEY SWITCH SERIES

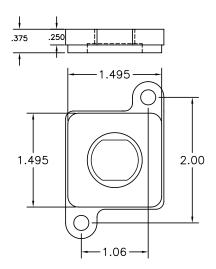
ITEM #	DESCRIPTION
LA-AD-001	PHASE I LA Fire Service , Adams Round PH 1, 3 Position, Removable 2, (Bypass-Off-On)
LA-AD-001R	LA Fire Service , Adams Round PH 1, 3 Position, Removable 2, (Reset-Off-On) PHASE II
LA-AD-002	LA Fire Service, Adams Round PH 2, 3 Position, Removable 2, (Off-Hold-On)
LA-AD-003	<u>2 POSITION</u> LA Fire Service , Adams Round, 2 Position, Removable 2, (Off-On)
LA-AD-SPECIAL	LA Fire Service Adams Survivor Round, specify markings, key pull and key position, SEE ORDER FORM pg.19











ADAMS SURVIVOR SQUARE KEY SWITCH SERIES

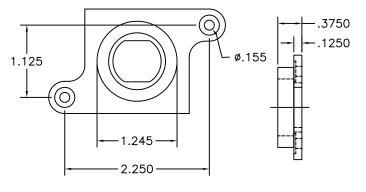
ITEM #	DESCRIPTION
LA-ADS-001	PHASE I LA Fire Service , Adams Square PH 1, 3 Position, Removable 2, (Bypass-Off-On)
LA-ADS-001R	LA Fire Service , Adams Square PH 1, 3 Position, Removable 2, (Reset-Off-On)
LA-ADS-002	PHASE II LA Fire Service , Adams Square PH 2, 3 Position, Removable 2, (Off-Hold-On)
LA-ADS-003	<u>2 POSITION</u> LA Fire Service , Adams Square, 2 Position, Removable 2, (Off-On)
LA-ADS-SPECIAL	LA Fire Service Adams Survivor Sqaure, specify markings, key pull and key position, SEE ORDER FORM pg.19

PAYNE KEY SWITCH SERIES

ITEM #	DESCRIPTION
LA-PN-001	PHASE I LA Fire Service , Payne PH 1, 3 Position, Removable 2, (Bypass-Off-On)
LA-PN-001R	LA Fire Service , Payne PH 1, 3 Position, Removable 2, (Reset-Off-On)
LA-PN-002	PHASE II LA Fire Service , Payne PH 2, 3 Position, Removable 2, (Off-Hold-On)
LA-PN-003	2 POSITION LA Fire Service, Payne, 2 Position, Removable 2, (Off-On)

LA-PN-SPECIAL LA Fire Service Payne, specify markings, key pull and key position, SEE ORDER FORM pg. 19





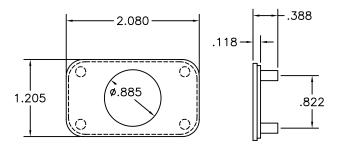
KONE LEGEND KEY SWITCH SERIES

ITEM #	DESCRIPTION

PHASE I

LA-KN-001	LA Fire Service , Kone PH 1, 3 Position, Removable 2, (Bypass-Off-On)
LA-KN-001R	LA Fire Service , Kone PH 1, 3 Position, Removable 2, (Reset-Off-On)
LA-KN-002	PHASE II LA Fire Service , Kone PH 2, 3 Position, Removable 2, (Off-Hold-On)
LA-KN-003	2 POSITION LA Fire Service , Kone, 2 Position, Removable 2, (Off-On)

LA-KN-SPECIAL LA Fire Service Kone Legend, specify markings, key pull and key position, SEE ORDER FORM pg.19



LA-KN-001

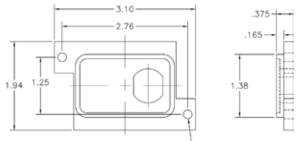




SCHINDLER CT KEY SWITCH SERIES

ITEM #	DESCRIPTION
LA-SCH-001	PHASE I LA Fire Service , Schindler CT PH 1, 3 Position, Removable 2, (Bypass-Off-On)
LA-SCH-001R	LA Fire Service , Schindler CT PH 1, 3 Position, Removable 2, (Reset-Off-On)
LA-SCH-002	PHASE II LA Fire Service , Schindler CT PH 2, 3 Position, Removable 2, (Off-Hold-On)
LA-SCH-003	2 POSITION LA Fire Service , Schindler CT, 2 Position, Removable 2, (Off-On)
LA-SCH-SPECIAL	LA Fire Service Schindler CT, specify markings, key pull and key position, SEE ORDER FORM pg.19





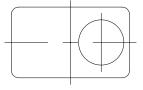


¢.190





BEZEL FACEPLATE



SCHINDLER MTA KEY SWITCH SERIES

LA-SCK-001	PHASE I LA Fire Service , Schindler MT PH 1, 3 Position, Removable 2, (Bypass-Off-On)
LA-SCK-001R	LA Fire Service , Schindler MT PH 1, 3 Position, Removable 2, (Reset-Off-On)
LA-SCK-002	PHASE II LA Fire Service , Schindler MT PH 2, 3 Position, Removable 2, (Off-Hold-On)
LA-SCK-003	2 POSITION LA Fire Service , Schindler MT, 2 Position, Removable 2,

(Off-On)

LA-SCK-SPECIAL LA Fire Service Schindler MTA, specify markings, key pull and key position, SEE ORDER FORM pg.19

SOLUTIONS

Use the **LA-KS** series 3/4" Cylinder to retrofit the fixtures below. **EXAMPLES WITH PHOTOS SHOWN BELOW:**

KONE VECTOR





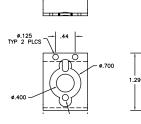


MISCELLANEOUS

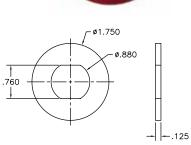
ITEM #	DESCRIPTION	OFF
FLSW-BRACKET	Bracket for LA Fire Service PHI & PHII Key Cylinders	
FLSW-SWITCH	Rotary switch for LA Fire Service Key PHI & PHII 45 deg 1P3T	C Considera
FLSW-SWITCH-D	Rotary switch for LA Fire Service Key PHI & PHII 45 deg 2P3T	D I
FFDK-001	LA Fire Service Drill Kit Key Cylinder Stainless Steel Hole Saw	
LA-EP-001	LA Fire Service Emergency Power Key Switch 8 Position, 8 Key Pull	5

FLSW-BRACKET





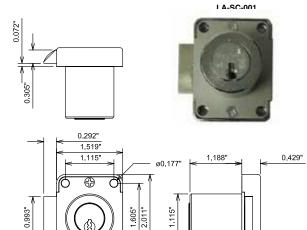




LA-EP-001

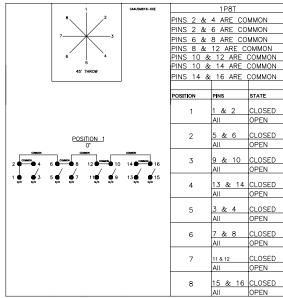
LATCHING CYLINDER FOR CABINET

ITEM #	DESCRIPTION
LA-SC-001	Louisiana Fire Service Latching Cylinder for Cabinet



CONFIGURATION DIAGRAMS

LA-EP-001

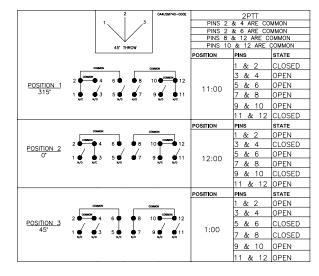


FLSW-SWITCH

	2	CA4USM739-000E	1PTT		
	1 3		PINS 2	& 4 ARE	COMMON
			PINS 2	& 6 ARE	COMMON
	45" THROW		POSITION	PINS	STATE
	2 COMMON 2 COMMON 4 6 8 8 1 0 3 5 0 7 N/0 N/0		1 & 2	CLOSED	
POSITION 1		• 8	11:00	3&4	OPEN
315°		6 7		5 & 6	OPEN
		N/0		7 & 8	OPEN
	CONMON	001000		PINS	STATE
		8 8		1 & 2	OPEN
POSITION 2		- /	12:00	3 & 4	CLOSED
0*			12.00	5&6	OPEN
			7 & 8	OPEN	
			POSITION	PINS	STATE
	COMMON			1 & 2	OPEN
POSITION 3	2 • • 4 6 •	• 8	1:00	3 & 4	OPEN
45*		7	1.00	5 & 6	CLOSED
	N/O N/O N/C	N/ V		7 & 8	OPEN

WIRING CONFIGURATION (For LA-KS Series)

FLSW-SWITCH-D









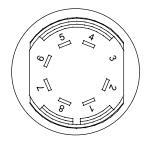
FLSW-SWITCH-D



FLSW-SWITCH

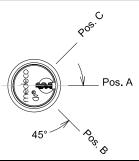


David Naviaska a r	Key Desiliers	K. D	Terminals Connected					
Part Number	Key Positions	Key Removal	Α	B C				
LA-KS1	A, B, C	A, B	1-8, 4-5	1-2, 5-6	3-4, 7-8			
LA-KS2	A, B, C	A, C	1-8, 4-5	1-2, 5-6	3-4, 7-8			
LA-KS3	A, B, C	A, B, C	1-8, 4-5	1-2, 5-6	3-4, 7-8			
LA-KS4	A, B	A, B	1-8, 4-5	1-2, 5-6	-			



WIRING CONFIGURATION


PIN #	COLOR	PIN #	COLOR
1	Black	5	Red
2	White	6	Brown
3	Yellow	7	Yellow with Black Stripe
4	Orange	8	Orange with Black Stripe



SEESCREEN AUTOMATICALLY ADJUSTS TO OPERATING CONDITIONS AND ALIGNMENT CHANGES



CALL FOR MORE INFORMATION 1-800-526-0026 | www.SEESinc.com



<complex-block><complex-block>SAFETY FIRST... BUILT TO LAST SAFETY FIRST... BUILT TO LAST



ELEVATOR DOOR DETECTOR | "IT SEES YOU









2781 West McNab Rd., Pompano Beach, FL 33059 • 800-525-0025 • www.SEESinc.com

SOUTHERN ELEVATOR





2781 West McNab. Rd., Pompano Beach, FL 33069 • 800.526.0026 • www.SEESinc.com

Fax completed form and application to **SEES** (Southern Elevator & Electric Supply) at 954-917-7337 or call to speak to a customer service representative.

Monday – Friday from 8:00 a.m. to 7:00 p.m. (ET)

You do not need to fill out an application or seek approval to purchase the Key Cylinders, Bezels, or any other miscellaneous parts. The Louisiana State Application is required for the keys.

DATE:	JOB#:	PO#:	
ACCOUNT#:	NAME:	.PHONE:()	- EMAIL:

REQ. SHIP DATE: _____ ADDRESS: _____ CITY/ STATE: _____ ZIP: ____ ZIP: ____

PART NUMBER	KEY POSITION		KEY PULL POSITION	ORI	ENTATIO	N	BEZEL COLOR
LA-AU SERIES	□ 2 POS] 2 POS					
LA-TR SERIES	🔲 3 POS		D B VERTICAL		D BLACK		
LA-IMS SERIES	□ 8 POS					DIAMETER OF THRU HOLE IN PANEL	
LA-IMR SERIES							
LA-OB SERIES					UND		(in)
LA-US SERIES					🗆 SQUARE		
LA-WB SERIES				POSI	TIONS		ENGRAVINGS
LA-INR SERIES			12	12 O C	ГОСК		
LA-INS SERIES				2-3 0 CLOCK			
LA-MC SERIES	NUMBER OF PIECES		medeco	6 O CLOCK			
LA-GK SERIES		9	(((((((((((((((((((
LA-EP SERIES				9-10 O CLOCK			
LA-AD SERIES							
LA-ADS SERIES			6	RED O	r WHITE	<u> </u>	WHITE ENGRAVING
LA-KN SERIES			and the second second	<u>а</u> о	\bigcirc	_	
LA-PN SERIES	-19	Trado		DUNTIN ION AN TATION	Ť		↓ →
LA-SCH SERIES	KEY PULL	60) CO	IOUI SION	I		6 6
LA-SCK SERIES	KE SO SO	4	- Cor	TUD MC IMENS ORIEN			<u> </u>
LA-UN SERIES		Pos.	0	STUD DIMEN ORIE	0+	-	

SPECIAL ORDERS REQUIRE 1-2 WEEKS TO MANUFACTURE							
SHIPPING SERVICE REQUESTED							
FREIGHT COLLECT FedEX VIA UPS #	□ 2 DAY						
□ VIA GPS #	□ 3 DAY GROUND						
NOTES:							

Dear Customer,

We ask that you agree to our policy regarding non-cancelable and non-returnable products in order to eliminate any misunderstanding. The product listed above falls under this policy and once SEES, places its order with the manufacturer, this agreement will be binding. The product is non-cancelable and non-returnable regardless of any changes in your requirements. Any allocated quantity which is on our shelves or on order with the factory will be your responsibility. We will make every effort to accommodate changes in your delivery requirements however, once production has begun we may be unable to change delivery dates. All freight charges from the factory will be prepaid and applied to your invoice. S.E.E.S. reserves the right to under or over ship quantities up to 10% on non-cancelable and non-returnable products based on quantities received from the manufacturer.

Please sign and return acknowledging your understanding and agreement to the terms above.

MASTER ELEVATOR KEY ORDER FORM

		Louisian	a Office o	f State Fire Mar	shal			an
PART I [Please prin	t or type]							
APPLICANT NA	ME:						-	
ADDRESS:								
CITY							-	
PHONE			FAX					
EMAIL								
MAILING ADDRESS	(If different from	above)						
ADDRESS:								
CITY				STATE	ZIP			
PART II I am eligible under box(es)]:	Louisiana Rul	es to possess a Master Ele	evator Key	based on the follo	wing qualificatio	on(s) [please	check the appro	opriate
(A) 🗆		partment personnel: certific artment information below.					h a fire departm	ent. Please
	Elevator own	ner: ownership in a building	g required to	o comply with this	rule chapter			
• • •		ner's agent: employment w tractor: active license with		•			oany information	and
	Contractor Li	icense Number below.					-	
		ed inspector: actively licens y representative: employed						ance
		gency name a State Depa						
NOTE:	If box (B) or	(C) are checked, please pr	ovide a bui	ilding address bel	SW.			
	Building Add	ress:						
		propriate information, signator from the purpose of obtaining					State Fire Marsh	al's Rule.
2. Shou	not duplicate th ld I become ine	e elevator key issued purs ligible to possess a Maste authorized vendor that issu	r Elevator k	Key in accordance		ation, I will su	urrender all keys	s in my
Applicant Signatur	e:				Date:		/	
Company / Organi or Fire Departmen								
Fire Chief or State Department Head					Date:		/	
Contractor License	e Number							
Key Order Quar	itity:							

Note: Please submit a Master Elevator Key Order Form with each key order



2781 West McNab Rd., Pompano Beach, FL 33069 • 800-526-0026 • www.SEESinc.com







Always Smooth Sailing





ISO 9001:2010

Ad Wood Mohleb Rd Remaine Reach El 22060 - 200 506 0000 - 200

d., Pompano Beach, FL 33069 • 800-